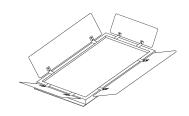


FIXTURE ACCESSORIES

Catalog numbers and accessory options available may be found on the back of each fixture catalog sheet. All options are not available with each fixture.



Barn Doors:

Metal, four leaf hinged doors to control light spill without diminishing the intensity of the beam.



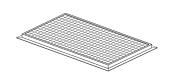
C-Clamp:

Mounts fixture to Pipe Grid or Stirrup. Supplied as standard unless "Spud" adapter is required.



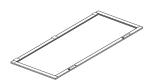
DMX Analog Encoder:

This is used for dimming purposes, to convert the DMX signal to an analog signal.



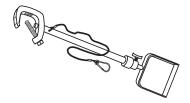
Egg Crate:

Black aluminum grid used to create a medium pattern of light with a 1/2 stop reduction of light.



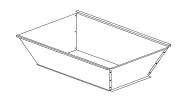
Gel Frame:

This frame is used to hold diffusion or colored gels for artistic value.



Hangers: (telescoping)

Has attached C-Clamp, Stirrup and safety cable to extend fixture below the pipe grid.



Intensifier:

A reflective unit which narrows the light beam and intensifies the light output by 33%.



Parallel Blade Louver:

Diffuse aluminum louver used to decrease the side throw of light.



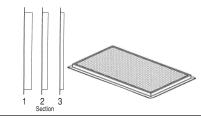
Scissor Clamp:

Attaches to "T" structure of a T-Bar ceiling for temporary fixture installations.



Spud Adaptor:

Mounts fixture to Location Stand, Scissor Clamp, or Baby Plate. Supplied as standard unless "C-Clamp" is required.



Zone Screens: Black honeycomb screen used to control the pattern of light. **Intensifer Zone Screens:** Are built to fit the increased dimension of the intensifer.

Narrow: Creates narrow light pattern with a full stop reduction of light.
Medium: Creates medium light pattern with a 1/2 stop reduction of light.
Wide: Creates a wide light pattern with a 1/4 stop reduction of light.

© 2008 VIDESSENCE